

#### DESCRIPTION

THE 3 BED, 3 1/2 BATH, WALTHALL RESIDENCE SHOW CASES A WRAP AROUND PORCH ALONG WITH A DOUBLE-SIDED FIREPLACE. WITH TALL WINDOWS ADJACENT TO THE PORCH, THE VIEWS AND NATURAL SUNLIGHT HAVE NO LIMIT! JUST BEYOND THE FRONT ENTRY IS A WINE TASTING ROOM THAT CONNECTS THE KITCHEN AND WINE ROOM--TALK ABOUT A PLEASANT TIME! THE GENEROUS LIVING ROOM FEATURES EXPOSED BEAMS THAT COINCIDE WITH THE DOUBLE-SIDED FIREPLACE--A STUNNING, YET MINIMAL LOOK. A GALLERY AND/OR LOFT IS THE APPROACHING SPACE AS YOU REACH YOUR DESTINATION ON THE SECOND FLOOR.

#### AREA CALCULATIONS

FIRST FLOOR CONDITIONED 2,283 SQ FT SECOND FLOOR CONDITIONED 893 SQ FT TOTAL CONDITIONED 3,176 SQ FT FIRST FLOOR UNDER ROOF 3,432 SQ FT SECOND FLOOR UNDER ROOF 994 SQ FT TOTAL UNDER ROOF 4,426 SQ FT

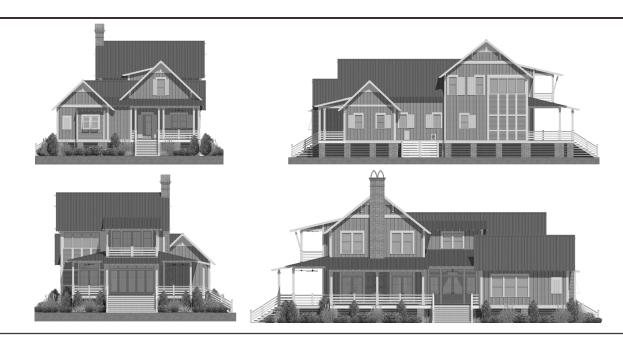
## OVERALL DIMENSIONS

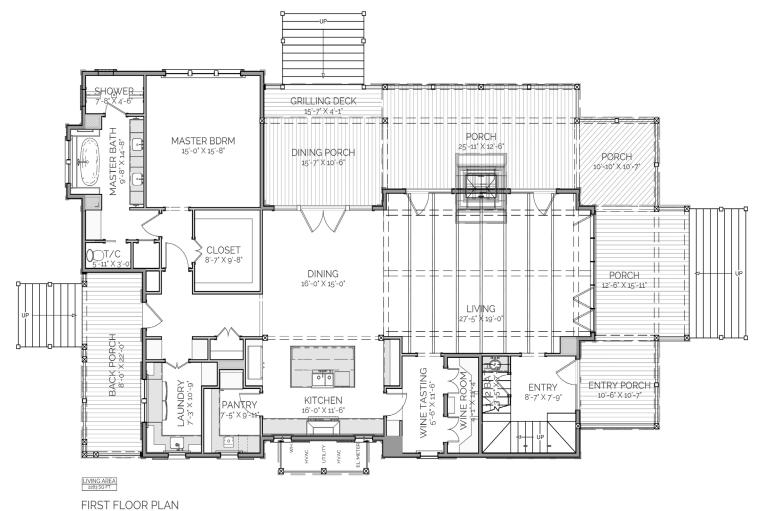
OVERALL WIDTH 45' - 11" OVERALL DEPTH 82' - 4"

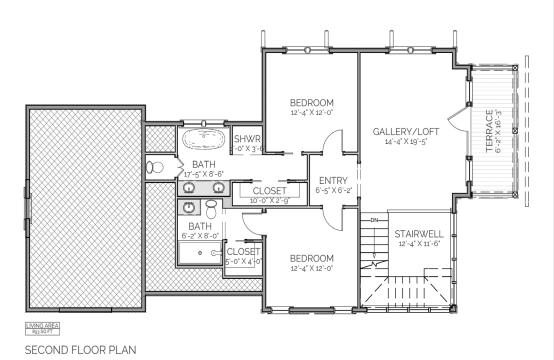
### HIGHLIGHTS

- 2 STORY 3 1/2 BATH 3 BEDROOM
- EXPOSED BEAMS OPEN CONCEPT
- DOUBLE-SIDED FIREPLACE LAUNDRY LARGE PORCH WINE ROOM









Walthall

RESIDENCE

This is property of Lake + LAND STUDIO, LLC. THIS IS NOT A CONSTRUCTION DOCUMENT AND MAY NOT BE USED OR REPRODUCED WITHOUT THE PERMISSION OF LAKE + LAND STUDIO, LLC.

# LAKE + LAND STUDIO, LLC

HATTIESBURG, MS 601.336.8114 WWW.LAKEANDLANDSTUDIO.COM LAKEANDLANDSTUDIO@GMAIL.COM